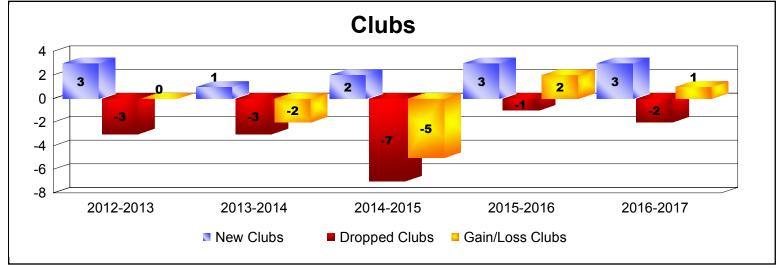
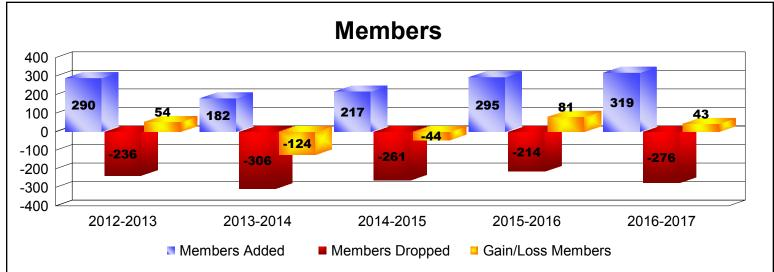
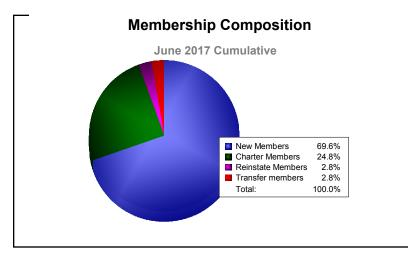
District LB 4

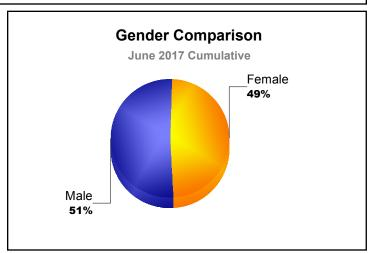
As of June 2017 Cumulative

Year	New Clubs	Dropped Clubs	Gain/ Loss Clubs	New Members	Charter Members	Reinstate Members	Transfer Members	Total Member Added	Total Members Dropped	Gain/ Loss Members
2012-2013	3	-3	0	166	88	31	5	290	-236	54
2013-2014	1	-3	-2	146	26	6	4	182	-306	-124
2014-2015	2	-7	-5	146	58	9	4	217	-261	-44
2015-2016	3	-1	2	201	76	9	9	295	-214	81
2016-2017	3	-2	1	222	79	9	9	319	-276	43
Average	2	-3	-1	176	65	13	6	261	-259	2









MBR0065 Page 1 of 1 7/21/2017 12:49:05PM